

Fleet specifications





AIRBUS 380	01
AIRBUS 380-800 (LD)	01
AIRBUS 380-800 (HD)	02
AIRBUS 380-800 (QT)	03

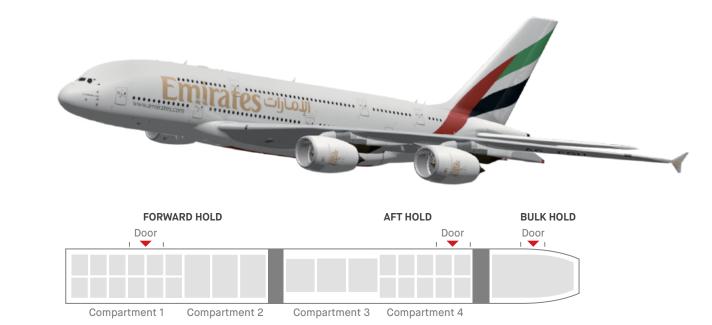
BOEING 777	04
BOEING 777-300ER	04
BOEING 777-300ER (ULR)	05
BOEING 777-200LR	06

BOEING 777F	07

BOEING 747-400F 09
--------------------

# Airbus 380-800 (LD)





cargo volume 125m<sup>3</sup> (HD) 132m<sup>3</sup> (LD)

cargo tonnage ~16,700kg (HD) 23,000kg (LD)

The Airbus 380-800 (LD) is capable of carrying approximately 15,000kgs of cargo in addition to a full passenger load.

STANDARD ULD CONFIGURATION*		DOOR SIZES	
Combination of 6 × LD 36	or PMC & 22 × AKE		
Forward hold	Combination of 3 × LD36	Forward hold (1&2)	106" × 67"
	or PMC & 12 × AKE	AFT hold (3&4)	106" × 67"
AFT hold	3 × LD36 or PMC & 10 × AKE	Bulk hold	33.2" × 44"
Bulk hold	Cargo volume 14m <sup>3</sup>	Max permitted height	

# Airbus 380-800 (HD)



FORWARD HOLD AFT HOLD BULK HOLD

Compartment 1 Compartment 2 Compartment 3 Compartment 4

The Airbus 380-800 (HD) is capable of carrying approximately 8,000kgs of cargo in addition to a full passenger load.

STANDARD ULD CONFIGURATION*		DOOR SIZES	
Combination of 6 × LD 36 c	or PMC & 22 × AKE		
Forward hold	Combination of 3 × LD36	Forward hold (1&2)	102" × 64"
	or PMC & 12 × AKE	AFT hold (3&4)	67" × 64"
AFT hold	3 × LD36 or PMC & 10 × AKF	Bulk hold	33.2" × 44"
Bulk hold	Cargo volume 14m <sup>3</sup>	Max permitted height	64"

CARGO VOLUME

88m<sup>3</sup> (HD)

90m³ (LD)

**CARGO TONNAGE** 

~17,000kg (HD)

18,000kg (LD)

# Airbus 380-800 (QT)





Compartment 3

cargo volume  $\sim 90 m^3$ 

cargo tonnage ~15,000kg

The Airbus 380-800 (QT) is capable of carrying approximately 11,000 - 15,000kgs of cargo in addition to a full passenger load.

Compartment 1

Compartment 2

STANDARD ULD CONFIGURATION*		DOOR SIZES	
Forward hold		Forward hold (1&2)	102" × 64"
	or PMC & 12 × AKE	AFT hold (3&4)	102" × 64"
AFT hold	16 × AKE	Bulk hold	36" × 45"
Bulk hold	Cargo volume 14m <sup>3</sup>	Max permitted height	

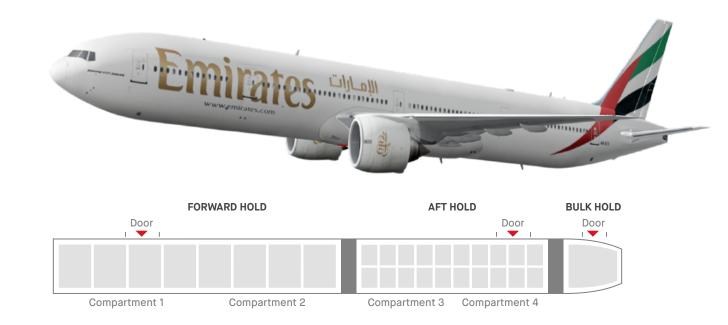
Compartment 4





cargo volume 125m<sup>3</sup> (HD) 132m<sup>3</sup> (LD)

cargo tonnage ~16,700kg (HD) 23,000kg (LD)



The Boeing 777-300 and 300ER is capable of carrying approximately 21,000kgs of cargo in addition to a full passenger load.

STANDARD ULD CONFIGURATION*		DOOR SIZES	
Forward hold	Combination of	Forward hold	
	8 × LD36 or PMC	AFT hold (3&	
AFT hold	20 × AKE	Bulk hold	
Bulk hold	Cargo volume 15m <sup>3</sup>	Max permitte	

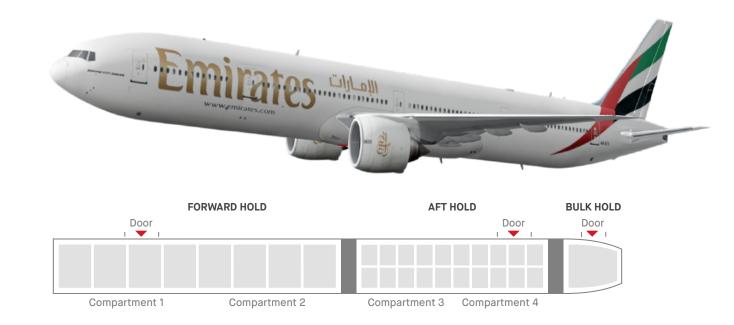
Forward hold (1&2)	106" × 67"
AFT hold (3&4)	106" × 67"
Bulk hold	33.2" × 44"
Max permitted height	62"

# Boeing 777-300ER (ULR)



cargo volume 125m<sup>3</sup> (HD) 132m<sup>3</sup> (LD)

cargo tonnage ~16,700kg (HD) 23,000kg (LD)



The Boeing 777-300ER (ULR) is capable of carrying approximately 18,000kgs of cargo in addition to a full passenger load.

STANDARD ULD CONFIGURATION*		DOOR SIZES	
Formand hold	O ambination of		100" 07"
Forward hold	Combination of	Forward hold (1&2)	106" × 67"
	8 × LD36 or PMC	AFT hold (3&4)	
AFT hold		Bulk hold	33.2" × 44"
Bulk hold	Cargo volume 15m <sup>3</sup>	Max permitted height	

### The Boeing 777-200LR is capable of carrying approximately 15,000kgs of cargo in addition to a full passenger load.

STANDARD ULD CON	FIGURATION*	DOOR SIZES	
Forward hold	Combination of	Forward hold (1&2)	102" × 64"
	6 × LD36 or PMC	AFT hold (3&4)	102" × 64"
AFT hold	12 × AKE	Bulk hold	
Bulk hold	Cargo volume 15m³	Max permitted height	

**Compartment 3** 

**Compartment 4** 

Door

1 🕶 1



Compartment 2

Compartment 1

# Boeing 777-200LR

**CARGO TONNAGE** 

~15,000kg



### Emirates SkyCargo



The Boeing 777F is the most environmentally-friendly freighter operated today, with the lowest fuel burn of any comparably-sized cargo aircraft.

Boeing 777F

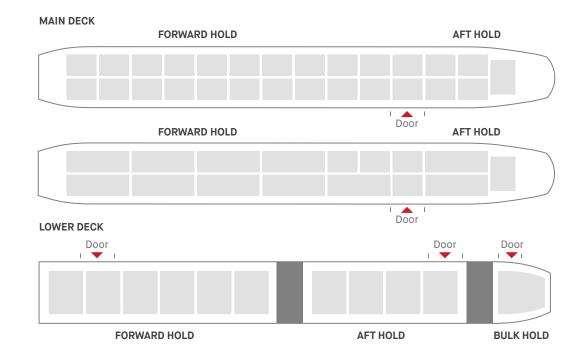
Along with its wide deck cargo door which can accomodate oversized consignments, it is also capable of carrying up to 103 tonnes of cargo non-stop on 10-hour sector lengths.

cargo volume 550m<sup>3</sup>

# cargo tonnage 107,000kg

# Boeing 777F





### STANDARD ULD CONFIGURATION\*

 Main deck
 27 × PMC (96" × 125")

 22 × 118"H (Contour)

 4 × 116"H (Contour)

 1 × 96"H (No Contour)

 Lower deck

 10 × PMC (96" × 125")

Forward hold	6 × PMC
AFT hold	4 × PMC
Bulk hold	Cargo volume 15m <sup>3</sup>

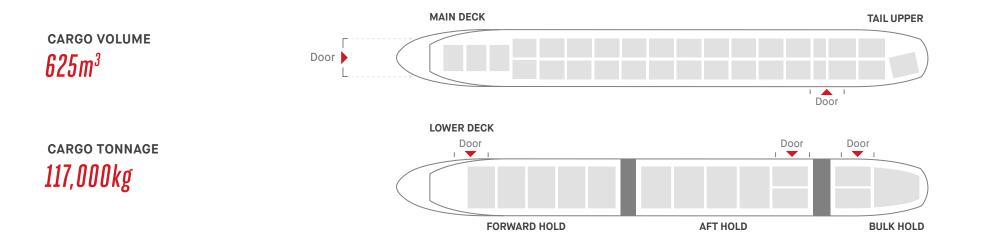
#### DOOR SIZES

Main deck door	142"	×	120"
Forward hold	106"	×	67"
AFT hold	106"	×	67"
Bulk hold	35" >	< 4	7"

Note: Height of lower deck units is restricted to 62"/158cm to make it compatible with passenger aircraft.

# *Boeing* 747-400 *ERF*\*





The Boeing 747-400 ERF is capable of carrying up to 117 tonnes. Its main deck-side cargo door, with a height of approximately three metres, allows the uplift of oversized shipments that cannot be accommodated in the belly-hold of passenger aircraft. The nose cargo door allows the carriage of long pieces.

STANDARD ULD CONFIG	URATION**	DOOR SIZES	
Main deck	6 × Q6 (96"), 1 × Q6 (62")	Main deck nose	104" × 98"
	23 × Q7 (118") & 2 × PYB	Main deck side door	134" × 122"
Lower deck	9 × LD36 or PMC & 2 × AKE ULD	Forward & AFT hold	104" × 66"
Bulk hold	Cargo volume 15m <sup>3</sup>	Bulk hold	

\*Operated by Cargolux

**\*\***ULD combinations are permitted

Note: Height of lower deck units is restricted to 62"/158cm to make it compatible with passenger aircraft.